

STATISTICAL RELEASE

Number 30 - Year LXX, 12.02.2020.

Prices statistics

SERB030 CN40 120220

Indices of producer prices of agricultural and fishing products, December 2019

Producer prices of agricultural and fishing products in December 2019, compared to the same month of 2018, were increased by 0.8% average.

Observed by main product groups, compared to the same month of the previous year, the biggest impact on the rise in prices was noted in the groups: Animals (4.1%), Industrial crops (5.0%) and Fruit (19.4%).

Producer prices of agricultural and fishing products in December 2019, compared to November 2019, were increased by 1.4% average.

Observed by main product groups in December 2019, compared to the previous month, the biggest impact on the price increase was noted in groups: Industrial crops (2.7%), Cereals (1.4%) and Fruit (10.4%).

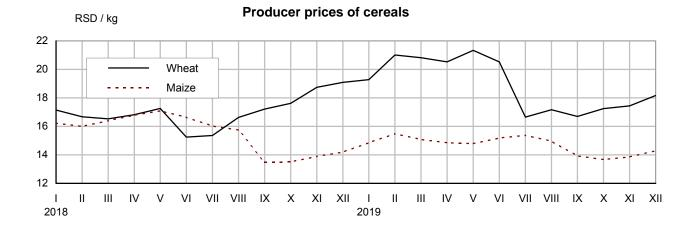
Producer prices of agricultural and fishing products in period January-December 2019, compared to same period 2018, on average increased by 2.7%.

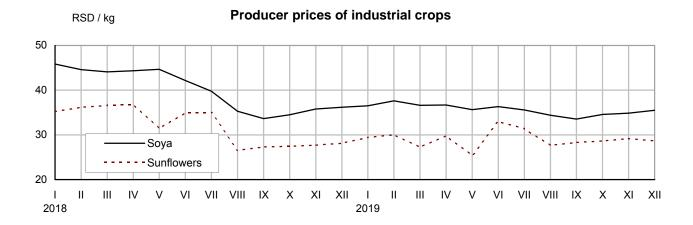
Observed by main groups of products, in period January-December 2019 compared to same period 2018, the biggest impact on the rise in prices was noted in the groups: Fruit (22.8%), Vegetables (28.0%) and Cereals (2.6%).

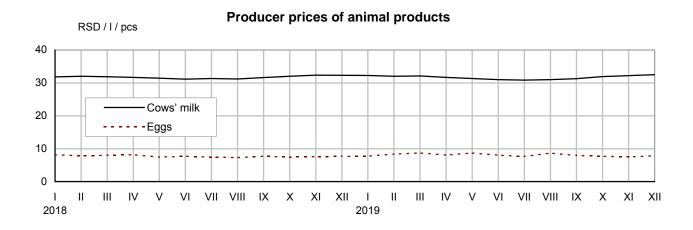
Indices of producers' prices of products of agriculture and fishing

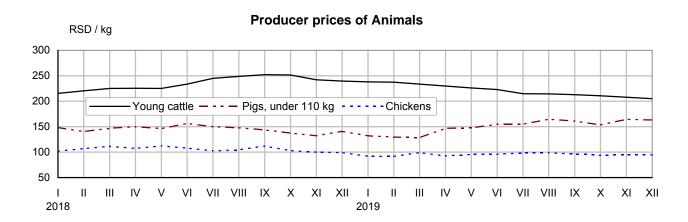
| Republic of Serbia ¹⁷ | | | | |
|----------------------------------|----------|----------|----------|--------|
| | XII 2019 | XII 2019 | XII 2019 | Ø 2019 |
| | XII 2018 | XI 2019 | Ø 2018 | Ø 2018 |
| By sectors | | | | |
| Agriculture and fishing | 100.8 | 101.4 | 101.2 | 102.7 |
| Agriculture | 101.1 | 101.8 | 101.6 | 102.7 |
| Crop production | 99.6 | 102.1 | 101.7 | 103.0 |
| Fruit growing and viticulture | 119.4 | 110.3 | 93.4 | 122.8 |
| Livestock breeding | 102.7 | 100.1 | 102.4 | 99.3 |
| Processing from own production | 107.4 | 108.5 | 115.8 | 104.2 |
| Fishing | 89.8 | 90.9 | 88.4 | 98.0 |
| By groups of product, total | | | | |
| Cereals | 95.6 | 101.4 | 98.7 | 102.6 |
| Wheat | 94.6 | 102.3 | 109.0 | 112.5 |
| Maize | 99.1 | 100.5 | 95.9 | 100.4 |
| Industrial crops | 105.0 | 102.7 | 105.3 | 101.9 |
| Potatoes | 89.9 | 105.4 | 101.4 | 121.5 |
| Vegetables | 71.5 | 110.0 | 86.4 | 128.0 |
| Fruit | 119.4 | 110.3 | 93.4 | 122.8 |
| Animals | 104.1 | 99.3 | 103.0 | 98.0 |
| Cattle | 88.2 | 98.8 | 88.4 | 95.7 |
| Pigs | 113.8 | 98.6 | 112.5 | 100.5 |
| Poultry | 94.7 | 98.3 | 90.4 | 92.2 |
| Animal products | 100.9 | 101.1 | 101.8 | 100.5 |
| Milk | 100.2 | 100.9 | 102.1 | 100.1 |
| Eggs | 102.5 | 102.7 | 101.4 | 105.1 |
| | | | | |

¹⁾ Starting from 1999 the Statistical Office of the Republic of Serbia has not at disposal and may not provide available certain data relative to Kosovo and Metohia and therefore these data are not included in the coverage for the Republic of Serbia (total).









2 SERB030 CN40 120220

Methodological explanations

The aim of the survey is the calculation of average prices and indices of producer prices of agricultural and fishing products. Average prices of agricultural and fishing products are calculated based on quantities and values of purchased and sold products, obtained from the Trade Statistics and Agricultural Statistics. Starting from 2013, indices of producer prices of agricultural and fishing products shall be calculated according to the new methodology that is harmonized with the European standards.

The survey covers companies and entrepreneurs which are purchasing products of agriculture and fisheries directly from family holdings in order to sell or process purchased products, as well as legal entities that sell products of agriculture and fisheries from their own production.

Data are published about 12th of each month (the reference period m-2), in the edition Statistical Release, with the mark CN40, and they are also presented on the website of the Statistical Office of the Republic of Serbia (www.stat.gov.rs).

Contact: vladimir.miletic@stat.gov.rs Phone: +381-11/2412-922 Ext. 370

Published and printed by: Statistical Office of the Republic of Serbia, Belgrade, 5, Milana Rakica St

Phone: +381-11/2412-922 (operator) • Fax:2411-260 • www.stat.gov.rs

Responsible: Dr Miladin Kovačević, Director

Issued monthly

SERB030 CN40 120220 3