Republic of Serbia Statistical Office of the Republic of Serbia

ISSN 0353-9555

# COMMUNICATION

Number 006 • Year LIX, 13/01/2009

Statistics of Transport, Storage and Communications

**SV22** 

SERB 006 SV22 130109

## First time registered road vehicles and trailers and injury road accidents in the Republic of Serbia

- III quarter 2008 -

### Number of first time registered road vehicles and trailers<sup>1)</sup>

		II quarter 2007 epublic of Serb		R	III quarter 2008			
	Total	Central Serbia	Vojvodina	Total	Central Serbia	Vojvodina	III quarter 2007	
Motorcycles	2226	1364	862	2575	1690	885	115,7	
Passengers cars	19779	14306	5473	23241	17065	6176	117,5	
Special passengers cars	58	56	2	45	41	4	77,6	
Buses	152	105	47	132	108	24	86,8	
Lorries (trucks)	2796	2089	707	3622	2839	783	129,5	
Special lorries	217	117	100	184	127	57	84,8	
Special purpose motor vehicles	22	12	10	38	29	9	172,7	
Road tractors	398	157	241	377	141	236	94,7	
Trailers and semi-trailers	925	510	415	850	548	302	91,9	

Source: Ministry of the Interior of the Republic of Serbia

### Number of injury road accidents<sup>1)</sup>

	Injury accidents			Wi	thin built-up ar	reas	Outside built-up areas			
	Total	With persons killed	With persons injured	All	With persons killed	With persons injured	All	With persons killed	With persons injured	
III quarter 2007	4984	243	4741	4203	181	4022	781	62	719	
III quarter 2008	4827	241	4586	4129	181	3948	698	60	638	
III quarter 2008 III quarter 2007	96,8	99,2	96,7	98,2	100,0	98,2	89,4	96,8	88,7	

Source: Ministry of the Interior of the Republic of Serbia <sup>1)</sup> Without data for Kosovo and Metohia

#### Number of casualties<sup>1)</sup>

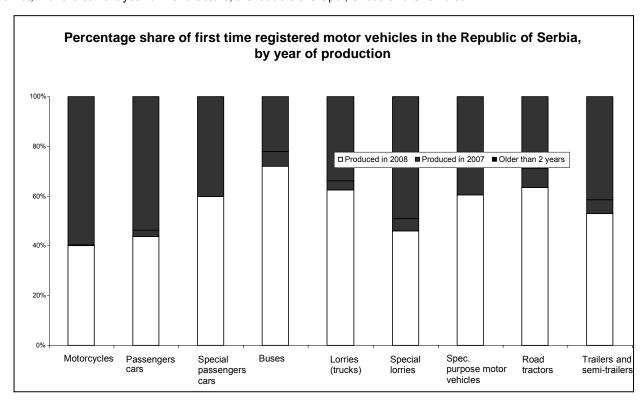
	Casualties			Wi	thin built-up a	reas	Outside built-up areas			
	Total	killed	injured	All	killed	injured	All	killed	injured	
III quarter 2007	7030	272	6758	5749	198	5551	1281	74	1207	
III quarter 2008	6730	263	6467	5598	190	5408	1132	73	1059	
III quarter 2008 III quarter 2007	95,7	96,7	95,7	97,4	96,0	97,4	88,4	98,6	87,7	

Source: Ministry of the Interior of the Republic of Serbia

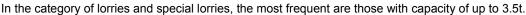
1) Without data for Kosovo and Metohia


Without data for Kosovo and Metohia

Number of motorcycles registered for the first time in the third quarter of 2008 in the Republic of Serbia increased by 15.7% and number of passengers cars increased by 17.5%, when compared to the same period 2007. The greatest number of motor vehicles was produced by the following manufacturers: Zastava (domestic trademark) and Opel, Fiat, Renault, Peugeot and VW (foreign trademarks). Referring to the proportion of foreign trademark producers on our market, with the current year of manufacture, the leaders are Opel, Skoda and Chevrolet.



Increase of registered commercial vehicles is noted only in the category of lorries and increase amounted to 29.5%, while other commercial vehicles recorded decrease.





Total number of injury road accidents in the third quarter of 2008 was decreased by 3.2%, when compared to the same period 2007. Number of injury accidents with killed persons within built-up areas is the same as in the third quarter 2007.

Number of casualties in the third quarter of 2008 was decreased by 4.3% respective to the same period 2007, while number of killed persons within built-up areas decreased by 4.0%.

Published and printed: Statistical Office of the Republic of Serbia, Belgrade, Milana Rakica 5
Phone: 2412-922 (operator) ● Fax: 2411- 260 ● www.stat.gov.rs
Responsible: Dragan Vukmirovic, PhD, Director

Circulation: 130 • Issued quarterly

2 SERB 006 SV22 130109